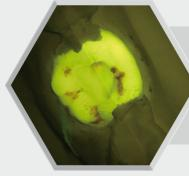




Zoom Magnification (Continuously)



FluoDet Fluorescent Module



Twin Switchable LEDs Illumination



BriPlus Illumination System





# MAGNIFICATION & ILLUMINATION

### **OPTICAL SYSTEM**

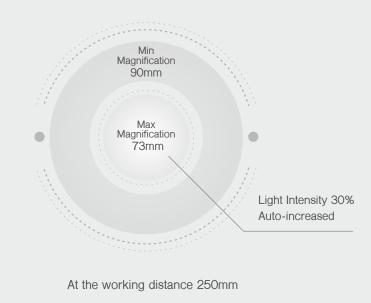
#### **VarioDist Objective Lens**

The focal point separation of the pair lines can be adjusted in the range of 200mm to 450mm, allowing for easy focusing during operation.



#### **BriPlus Illumination System**


30% auto-increased intensity at maximum magnification to get more light for high magnification. When the magnification at the highest, the light spot is the smallest and the when the magnification is at the lowest, the light spot is the largest.



#### MagPlus1.5 180deg inclinable binocular with PD (optional)



	0-180 deg inclinable binocular tube with PD	MagPlus1.5 180 deg inclinable binocular tube with PD
Magnification Adjustment	0.4x~2.4x	0.4x~2.4x
Magnification	1.8x~20x	2.7x~29x
Diameter of Field-of-view (mm)	124-11.6mm	82.5-7.7mm





## **LIGHTING SYSTEM**



#### **TruLED Illumination**

Illumination:>105000 lux, color rendering reproducibility (CRI:92), LEDs present many advantages over Halogen or Xenon sources including lower energy consumption, longer lifetime, improved robustness and durability and reliability.

#### **BiLED Illumination (optional)**

Backup light source for accidentally shutting down of the main LED Illumination.



#### FluoDet Fluorescent Module (optional)







Excluding for the USA, FDA is under the process of registration.

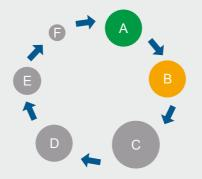
## **INTEGRATED FILTERS**

#### **Integrated Yellow & Green Filters, Illumination Filter**

In addition to the two color filters of yellow and green, it is equipped with four pattern lighting range selectors to reduce the burden to the eyes of the user.

Yellow filter: Prevents premature curing of composite.

Green filter:Improves detail visibility by enhancing the (Red free) contrast of tissue with a strong blood supply.



- A. Green filter
- B. Yellow filter
- C. Large spot
- D. Middle spot
- E. Small spot
- F. Micro spot



Large spot




Yellow filter



Green filter

## Integrated Laser Filters (optional)





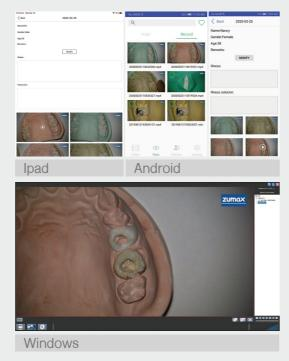
## IMAGE OUTPUT & RECORDING

#### **Integrated Full HD Camera with SD Memory Card**

Zumax introduces outstanding HD resolution and superior color performance, fidelity and economical. With outstanding performance, the camera outputs a whopping 1080/60P resolution from HDMI interface with increased resolution up to 900 TV lines.



#### **Image Management**





Recording system as option that has the ability to take a still image or a video and save all data into an internal SD memory card. Review photos & video by mouse instantly.



Multiple shooting methods by wireless control set or photo & video Button on both handles.





Twin Full HD 1080P Cameras.

- ▶ Teaching or presenting in 3D mode which helps teachers teach and students learn through real time depth perception.
- ▶ Help patients to understand procedures clearly and better with 3D videos.
- ▶ Recorded 3D video in a SD card, can be viewed on 3D TV, 3D projectors and VR/AR viewers.
- ▶ Outputting real 3D streaming while the dentists are operating on microscope live.







## **DIGITAL VISUALIZATION**

Optional digital visualization accessories provide lossless live images or play-back to perform the steps of a procedure to patient's understanding and store the records for reviewing.



Easy360 Plus Mobile Phone Adapter



Digital Camera Adapter



Rota 360 Digital Camera Adapter for Nikon/Sony/Canon



Digital Camcorder Adapter Nikon/Sony/Canon





Adapter for CANON / SONY / NIKON SLR Camera





Adapter for SONY / CANON / NIKON Mirrorless Camera





Adapter for CANON / SONY / NIKON Camcorder





Adapter for Mobile Phone



### **OPERATION SYSTEM**



#### Multi-functional Handles

Ergonomic handles can control zoom magnification, fine focus, brightness as well as photo & video recording electronically by touching the buttons.

#### Motorized Zoom

Convenient zoom adjustment continuously motorized in pushing-and-pulling the joystick.

#### 3-Magnetic Brakes


The magnetic brakes provide an easy and precise positioning of the microscope. Just press a button to release hand brakes and bring the microscope in the location required.



#### Mini-Footswitch

IPX8 waterproof Mini-footswitch has compact structure, which realized the doctor's blind operation of zoom magnification, fine focusing and taking still photos and videos without removing the visual field. Free hands when hands on.





#### SmartMon LCD Display

#### FreeMov Electromagnetic System(A,B,C)

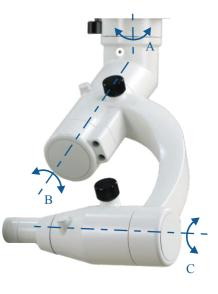


WD: Working Distance ZM : Zoom Factor

MS : Measurement Factor

MF: Magnification

BR : Brightness



#### Pendulum Function

This function allows the users to remain in an upright viewing position, by changing the direction of the optic pod without changing the direction of the binocular head thereby enhancing user comfort and ergonomics.







Extender & Beam Splitter (20%:80% or 50%:50%)







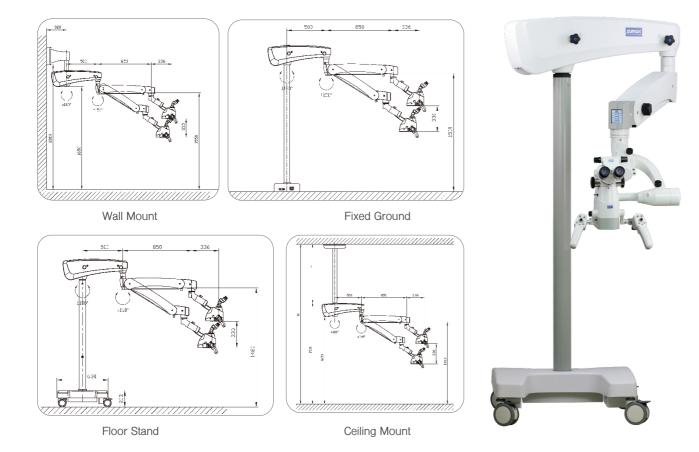
Vertical Position



25° Right Inclination



## TECHNICAL CONFIGURATION



	Magnification	Motorized Zoom system, Zoom magnification factor 0.4x-2.4x (1:6)	
	Magnification Range	1.8x-20x with 12.5x eyepieces	
	Field of View	11.6mm-124mm with 12.5x eyepieces	
	TIOM OF VIOW	0°-180° inclinable binocular tube with PD knobs	
	Tube	MagPlus 1.5 0°-180° inclinable binocular tube with PD knobs (optional), boosts magnification by 50%	
		12.5x widefield eyepieces, suitable for eyeglass wearers	
	Evoniocos	12.5x widefield eyepieces, suitable for eyeglass wearers with reticle (optional)	
	Eyepieces	10x widefield eyepieces, suitable for eyeglass wearers (optional)	
	Objective/Focus	Motorized VarioDist Objective Lens, Variable working distance 200-450mm	
Е	BriPlus Illumination System	Integrated true color LED illumination CT5000K /CRI92>80000 Lux at working distance 250mm	
		30% auto-increased intensity at maximum magnification, >105000 Lux	
		Yellow and Green Filters	
		Illumination spot between 90mm-73mm at working distance 250mm	
		Twin Switchable LEDs illumination (Optional under the preset without FluoDet Fluorescence Module selected)	
		FreeMov Electromagnetic System	
	Controls	MFH multi-functional handles: below buttons to lock/unlock three brakes, joysticks for Motorized Zoom +/-, Motorized focus +/-, four buttons for taking photo/video, lighting +/-	
		Multi-function Footpedal (optional): Motorized Zoom +/-, Motorized focus +/-, taking photo/video, lighting +/-	
		SmartMon LCD display: displaying current working distance, zoom factor, magnification, measurement factor, LED brightness	
	Fluorescence (optional)	FluoDet Fluorescence Module	
	Laser Filter (optional)	Interchangeable laser filters: Argon:488~514nm, Diode: 660nm,Diode: 800~830nm, Diode 980nm & NdYag 1064nm,Co2 10600nm & Erbium 2780-2940nm	
Integrated 2D/3D Vi	tegrated 2D/3D Video System	Integrated 1080p full HD video streaming HDMI to desktop devices and mobiles with Windows PC / Android / iOS via Zumax App, transferred via wireless WIFI or wired RJ45	
	(optional)	Micro3D-II, 2x1 / 1.8" Sony CMOS, 1x2D HDMI output and 1x3D HDMI output	
	Net Weight	Floor Stand 240kg	
		Ceiling Mount 130kg	
		Wall Mount 110kg	
		Fixed Ground 130kg	



